Pasture Use

John Molenhuis
Business Analysis and Cost of
Production Program Lead
June 6, 2012

Ministry of Agriculture, Food and Rural Affairs



Webinar Series

- June 6th Pasture utilization
- Noon hour webinars:
 - every second Wednesday
 - June 20th Cost Control
 - July 4th State of the industry...Anita
 - July 18th Inventory recordkeeping in AgExpert... Linda

2009 Management Survey Results

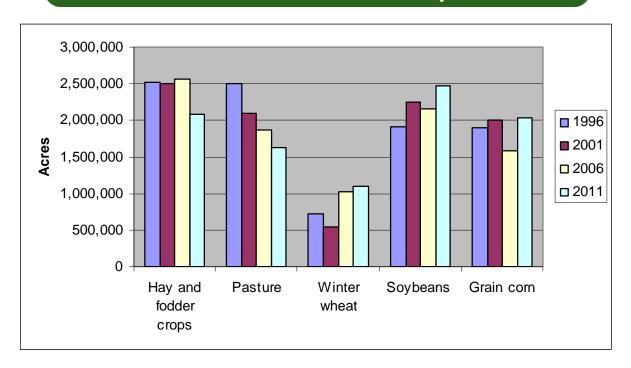
Pasture Utilization			
	LP	ALL	HP
Density/Acre	35	79	110
Time/Rotation	2	7	12
Days Winter Feed	217	183	158
%Days Pasture	41%	50%	57%

Lessons

Ontario pastures have wide range of use

Maximum use of farm pasture resource is important

Census 2011 – Cropland Acres



Key Performance Indicator

Producer fully utilizes their pasture resource

Producer feeds harvested feed as few days as possible

OSMA Action

Pasture Management Education Programs

Strong Emphasis on Importance of Grazing

Producer Action

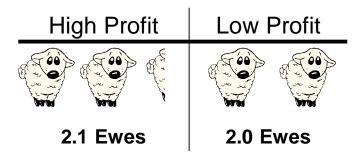
Implement Strong Grazing Program

Pasture Record Keeping Program

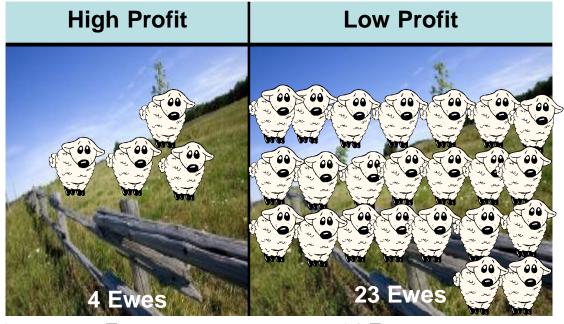
2010 Financial Results - Efficient use of pasture



Sheep Density (Ewes per Total Tillable Acres)



Sheep Density - 2010 (Ewes per Pasture Acres)



2009 7 Ewes 24 Ewes

Pasture Utilization

	High Profit	Low Profit
Pasture acres/Tillable acres	34%	17%
Tillable and Rough Pasture / Total Acres	32%	15%
Number of acres in pasture (tillable and rough)	197	29
Number of ewes	701	394

Annual Forage Dry Matter Intake per ewe *

*Amount fed as reported in 2010 input templates

	High Profit	Low Profit
DMI per ewe from pasture **	113 lbs	41 lbs
(lbs per year)		
DMI per ewe (total forage)	793 lbs	1235 lbs
(lbs per year)		
Reliance on pasture	14 %	3 %
** Pasture at 20% DM	I	

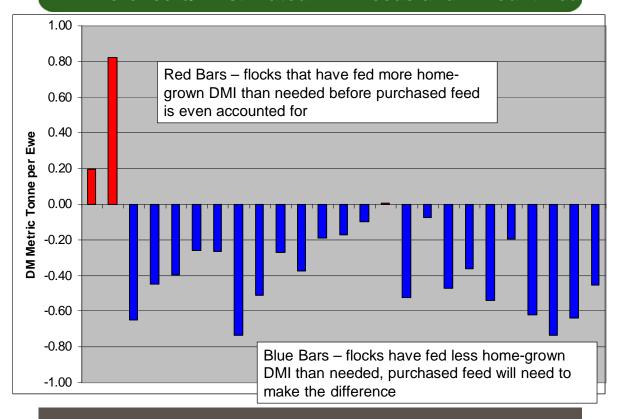
Annual Dry Matter Intake per ewe *

	High Profit	Low Profit
Total Home-grown DMI	898 lbs	1361 lbs
(Grain and Forage)		

Estimated DMI needs per ewe flock (ewes plus others)

(@ 3% DMI & 175 lb ewe)	1916 lbs
(@ 3.25 DMI & 175 lb ewe)	2075 lbs

Difference b/n Estimated DMI needs and Amount Fed



Making more from sheep – Australia – Online modules

Grow more pasture - Module 7
Pasture Utilization - Module 8

www.makingmorefromsheep.com.au

"A key process for converting pasture into product is to measure, manage and monitor pasture supply, animal demand and risk. Instructions for measuring, managing and monitoring are included in the procedures and tools."

Thank you...Questions?

- Pasture Utilization next steps
 - Increase days on pasture
 - Recordkeeping
 - Pasture yields
 - Location overlay
- Next webinar June 20 Cost Control

john.molenhuis@ontario.ca

613-475-9472





